Rheumatologists in New York State

Arthritis Coalition Meeting October 28, 2004

Gaetano J. Forte
Director of Information Management
Center for Health Workforce Studies
School of Public Health, University at Albany
chws.albany.edu



Overview of Presentation

- Center for Health Workforce Studies
- Data sources on NYS physicians
- Practicing rheumatologists in NYS
- Rheumatologists completing training in NYS



Center for Health Workforce Studies

- Conducts studies of the supply, demand, use and education of the health workforce
- Committed to collecting and analyzing data to understand workforce dynamics and trends
- Goal to inform public policies, the health and education sectors and the public
- One of six regional centers with a cooperative agreement with HRSA/Bureau of Health Professions



Data Sources on NYS Physicians



NYS Physician Re-registration Survey

- Survey of all physicians licensed in NYS
- Biennially completed at time of license re-registration with NYSED
- Distributed by NYSED
- Response rate: approx. 60%
- Survey topics: physician demographics; education; training; certification; practice characteristics
- Supplemented with data from the AMA
- Currently analyzing data collected through June 2003



NYS Resident Exit Survey

- Annual survey (1998-2003); Biennial (2005-); 65% response rate
- Conducted April June
- Multi-level distribution:
 CHWS GME Directors
 Directors
 Exiting Residents/Fellows
- Survey topics: demographics and background characteristics; postgraduation plans; characteristics of post-graduation employment; experiences in job search; and impressions of physician job market
- Provides information on physician demand by specialty; subspecialization rates; in-state retention
- Has been exported to California (2000-2003); Georgia (2002); New Jersey (1999); influenced the resident exit surveys in Texas and Minnesota



Practicing Rheumatologists in NYS



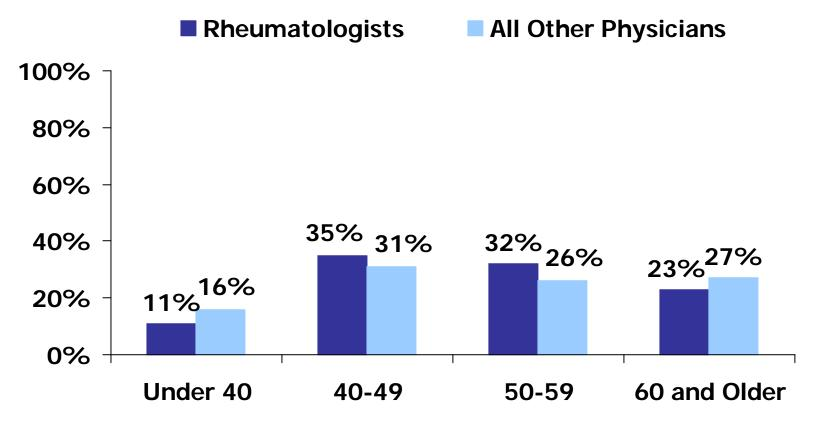
National Context

State	Rheumatologists	Per 100,000 Population
California	437	1.3
Florida	252	1.6
Illinois	140	1.1
New York	<i>376</i>	2.0
Ohio	164	1.4
Pennsylvania	222	1.8
Texas	168	0.8
Nation	3,812	1.4

Source: AMA, 2002; US Census Bureau, 2004.



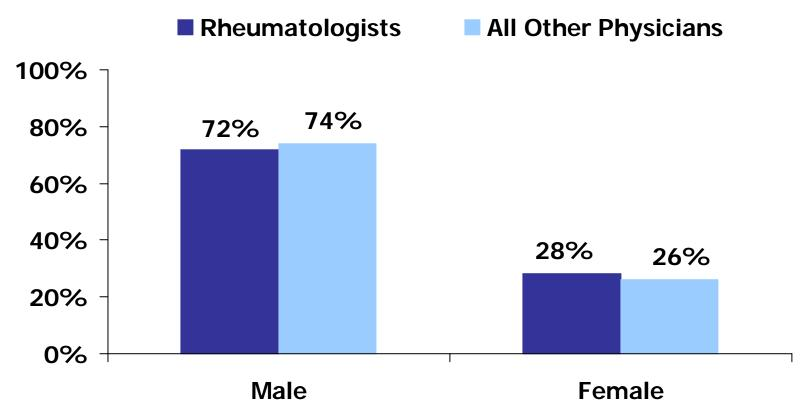
Age Distribution of NYS Rheumatologists



Source: NYS Physician Re-registration Survey Database, June 2003



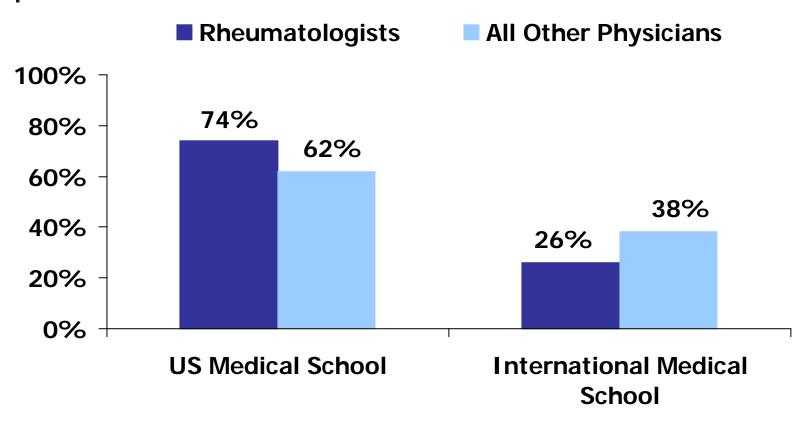
Gender Distribution of NYS Rheumatologists



Source: NYS Physician Re-registration Survey Database, June 2003



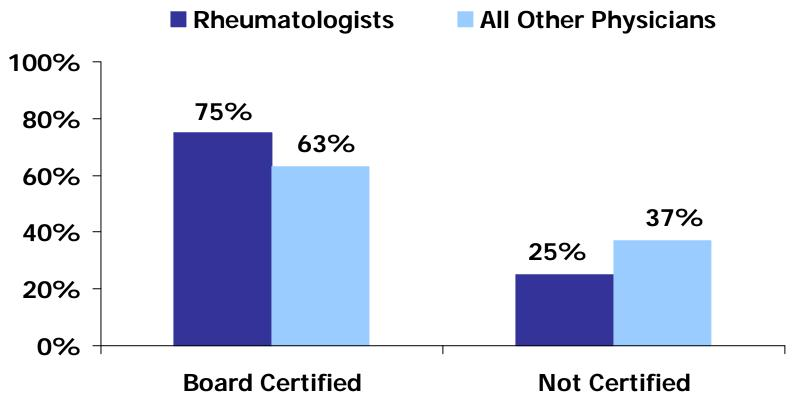
Location of Medical School Education of NYS Rheumatologists



Source: NYS Physician Re-registration Survey Database, June 2003



Board Certification Status* of NYS Rheumatologists



Source: NYS Physician Re-registration Survey Database, June 2003; * Self-reported data.



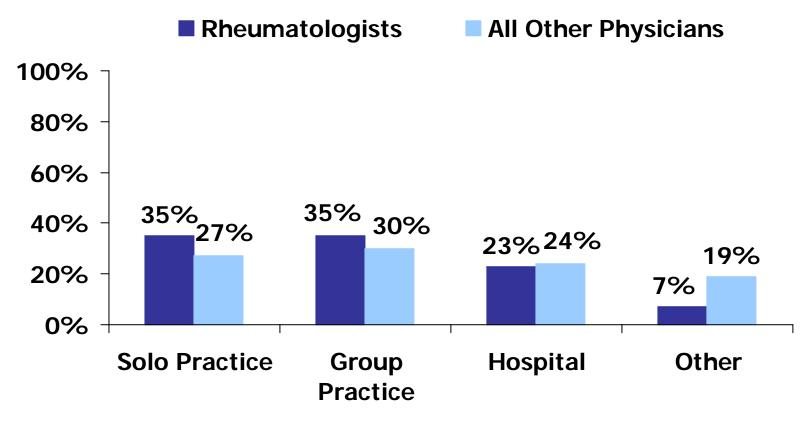
Professional Activities of NYS Rheumatologists

Activities	Rheumatologists	All Other Physicians
Patient Care	33 hrs	37 hrs
Teaching	6 hrs	4 hrs
Research	6 hrs	2 hrs
Administration	5 hrs	3 hrs
Total	50 hrs	46 hrs

Source: NYS Physician Re-registration Survey Database, June 2003



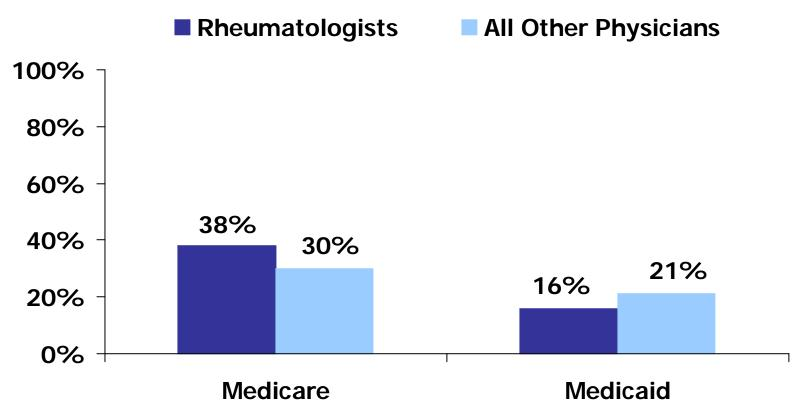
Practice Setting of NYS Rheumatologists



Source: NYS Physician Re-registration Survey Database, June 2003



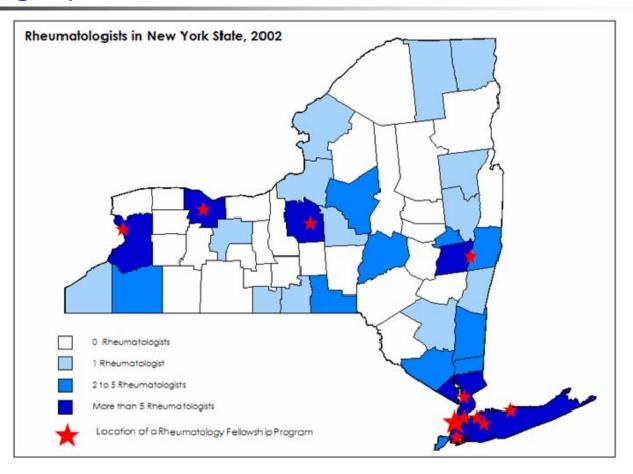
Payor Source of NYS Rheumatologists



Source: NYS Physician Re-registration Survey Database, June 2003



Geographic Distribution of NYS Rheumatologists



Center for Health Workforce Studies
School of Public Health – University at Albany, SUNY, October 2004

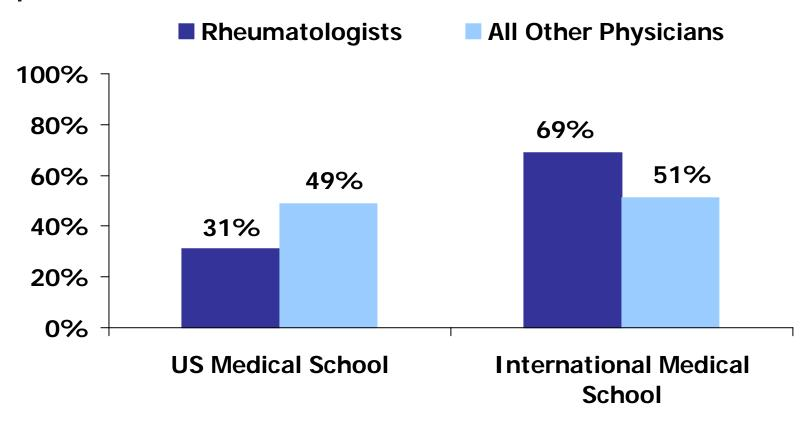
Source: NYS Physician Re-registration Survey Database, June 2003



Rheumatologists Completing Training in NYS



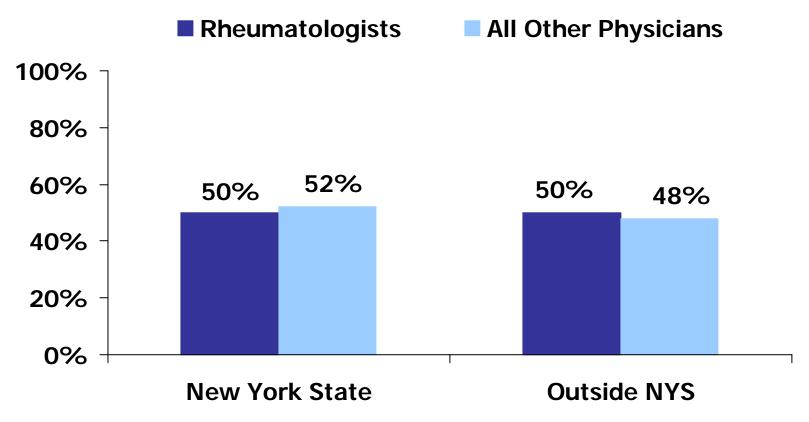
Location of Medical School Education of Rheumatologists Completing Training in NYS



Source: NYS Resident Exit Survey Database, 1998-2003



Upcoming Practice Location of Rheumatologists Completing Training in NYS

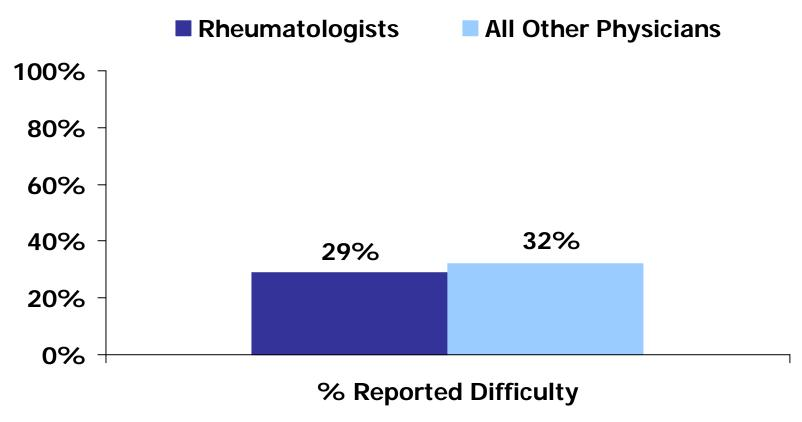


Source: NYS Resident Exit Survey Database, 1998-2003; Center for Health Workforce Studies

* Among respondents with confirmed practice plans.
School of Public Health – University at Albany, SUNY, October 2004



Difficulty Finding a Satisfactory Practice Position among Rheumatologists Completing Training in NYS



Source: NYS Resident Exit Survey Database, 1998-2003

Main Reason for Difficulty among Rheumatologists Completing Training in NYS

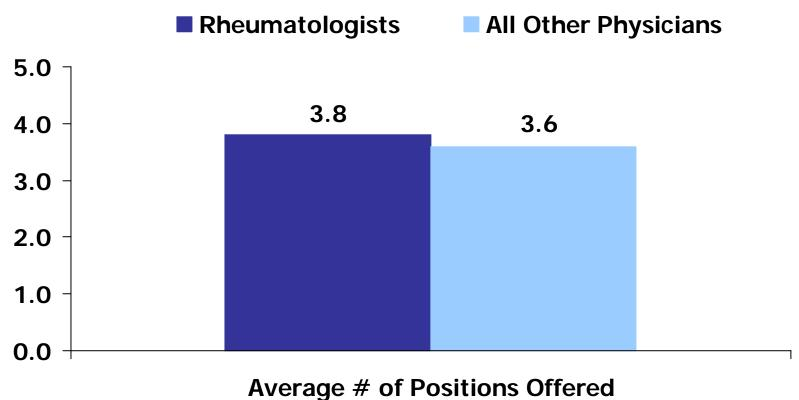
Reasons	Rheumatologists	All Other Physicians
Lack of Positions in Desired Locations	55%	46%
Inadequate Salary/ Compensation	27%	11%
Lack of Positions in Desired Settings	9%	13%
Family/Spouse Considerations	9%	8%
Overall Lack of Positions	0%	17%

Center for Health Workforce Studies Source: NYS Resident Exit Survey Database, 1998-2003

School of Public Health - University at Albany, SUNY, October 2004



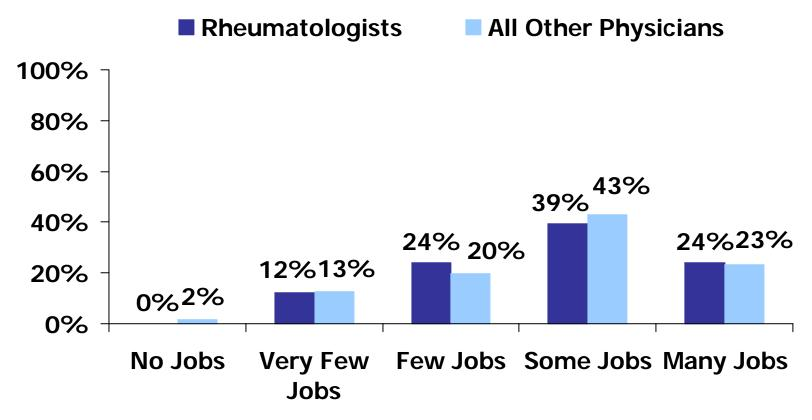
Average Number of Practice Positions Offered to Rheumatologists Completing Training in NYS



Source: NYS Resident Exit Survey Database, 1998-2003



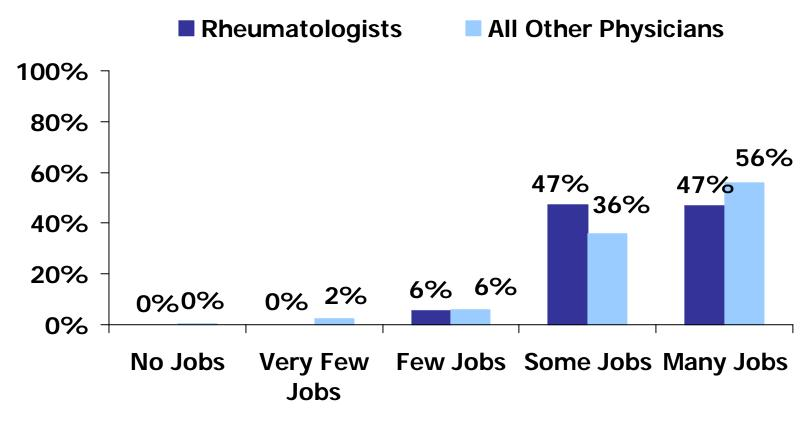
View of <u>Regional</u> Job Market among Rheumatologists Completing Training in NYS



Source: NYS Resident Exit Survey Database, 1998-2003



View of <u>National</u> Job Market among Rheumatologists Completing Training in NYS



Source: NYS Resident Exit Survey Database, 1998-2003



Starting Income of Rheumatologists Completing Training in NYS*

Reasons	Rheumatologists	All Other Physicians
Mean Starting Salary	\$127,000	\$136,000
Median Starting Salary	\$127,000	\$127,000

Source: NYS Resident Exit Survey Database, 1998-2003; * Among respondents with confirmed practice plans.